

# Coastlines June 2017 Vol. 28 No. 12

Coastal Quilters Guild of Santa Barbara & Goleta, California

## Get your Happy on in June!



This month we welcome Catherine Redford, who'll intrigue us with "The Language of Flower" and delight us with a "Happy Scrappy Improv Quilts".

Catherine was brought up in the Northwest of England, the "middle child," with an older brother and a younger sister. She learned to knit and sew at an early age and kept her family's Barbie Dolls and Action Men well dressed.

In 1998 she discovered quilting. She took her first class at Stitches and Stuffing in Naperville, IL. Five years later she was teaching classes at Pieceful Heart Fabrics in Lisle. She now teaches and speaks at Guilds around the country.

She describes her style as "eclectic" but she is known for originality and innovation, including folk art stitching, wool

applique, fabric bowls, English paper piecing, free motion, walking foot quilting and embellishment.

Catherine has taped several segments on Quilting Arts TV and is a regular contributor to *Modern Patchwork* magazine. She has also authored two QATV workshop DVDs. She is an active member of her local quilt guild, holding many offices, including a two-year term as president. She is also a member of the Fiber Art Divas and PAQA. In 2012 she co-founded a guild in Naperville.

Catherine says that she shares her love of quilting as an inspiration to others. As she passes on the knowledge she has gained on her journey she learns more tips and techniques to share. She encourages her students to try all the processes involved in finishing a quilt but accepts that people find their joy in many ways.





#### A note from a member:

I took Happy Scrappy Improv Quilts at Road to California. My previous attempt at learning improvisational piecing was headache-inducing, but this class was magical. I played with color combinations I never use, and revelled in curved piecing without a single nasty word. It was just plain fun, and very liberating. Catherine's personality and sense of humor helped create a comfortable environment where creativity could blossom. I will take this class again and highly recommend it!

-- -Julie Mock

Member's Picmic: A Chance to Show your Colors!

The theme for this year's Annual guild Potluck picnic is Americana. Please wear Red, White and Blue.

When: Thursday, July 13th, 2017

Where: St. Andrews Church. Dinner at 5:30 p.m.

Welcoming 27 new members from July, 2016 through June, 2017. There will be a raffle for the new members in attendance. One lucky new member will win one workshop. A nice way to meet more people!

Please bring your Potluck Dish as follows:

**Last names from A-H** are Potluck SALADS (remember dressing) Green, Fresh fruit, spinach etc...

**Last names from I-Z** are Potluck MAIN dishes (don't forget your utensils)

Mark all dishes with your names on them.

NO DESSERTS.... It will be provided

We'll have Show and Tell, but *no Treasure table in July.* 

Thank you, **Debbi Haeberle** 



At the June meeting please bring empty toilet paper rolls. I will need 100 in total. If each person brought two apiece it will fill the quota.

Thank you, **Debbi** 

### Fidget Quilts are Fun to Make or Receive!



The Fidget Quilts we have received are so wonderful, so imaginative and so much fun to play with! Everyone is doing such a fabulous job with this project! Thank you so much!

Our June meeting on the 8th is the due date for the Fidget Quilts. Please really try to finish your fidget quilts by the meeting and be sure to put our Guild label on the back. If you don't have a label, call me and I will provide one. Or bring your hand sewing kit to the meeting and sew the label on there. I really appreciate not having to sew labels onto quilts that have been turned in.

Please, please, please consider taking over Community Quilts. Team up with someone so that the job won't be too overwhelming, and share the wonderful perks of the job! There isn't a more rewarding job in the whole Guild!

Carol Barringer, Community Quilts

## just for Fun

## Quilters' Category Game

Want to play? Just fill in the blanks below with words or phrases. Each listing must begin with the last letter in the previous response. Start with the name of a quilt block. Have fun!

Quilt block:
Quilting celebrity:
Color:
Fabric:
Quilting tool:
Quilting term:
What you say when you make a mistake:
Somewhere you might find a pin:
Type of fabric print:
Kind of notion:
Reason to make a quilt:

## Library

Book sales for the month of May totalled \$13.10. We received some new quilt book donations and should have them priced and out on the tables at the break for the June meeting. In July, during the new members picnic, only the sale books will be put out so come by the library and support CQG by buying a quilt book or two.

Kathy, Pam & Michelle, CQG Librarians

## In Memorium

We're sorry to relay the sad news that CQG has lost two members recently.

Mariel Howell and Judith Nybakken passed away recently. Both served on Guild committes. They'll be missed by Coastal Quilters and their many friends and family.

#### Directors BOARD

**President** Linda Boynton de Sepulveda

VP Programs Cathe Hendrick
Treasurer Margaret Dear

Recording Secretary Carole Kennedy
Corresponding Secretary Carol Barringer
Speaker Liaison Mary Maxwell

Workshop Coordinators Francine Smith Linda Bird

Shirley Morrison

Parliamentarian Sue Orfila
Membership Bonnie Epperson
Public Relations Sue Kadner

#### Standing COMMITTIEES

**2018 HOC Quilt Show** Bonnie Epperson Block of the Bonth Marty Frolli

Rochelle Schneider

Challenge Kika Hutchings
Ranell Hansen

Coastlines Distribution Mary Ringer
Naomi Hicks
Coastlines Editor Paulina Heather

Coastlines Layout
Community Quilts
Door Prizes
Door Prizes
Paumia Heather
Norah McMeeking
Carol Barringer
Elizabeth Jenquin
Linda Kriss

Diane Moore **Librarians** Pam Holst

Michelle Garbarino Kathy Piasecki **Opportunity Quilt** Carol Fay

Opportunity Quilt
Opportunity Quilt Tickets
Refreshments
Satellite Group Coordinator

Carof Fay
VACANT
Ginny Lawliss
Darilyn Kisch

SCCQG Representative
Sunshine
Webmaster
Welcome
Welcome
Linda Boynton de Sepulveda
Dee Johnson
Bonnie Barber
Dee Johnson
Nola Ferguson

Monthy Meeting, 2nd Thursday, 7 pm St. Andrew's Presbyterian Church 4575 Auhay, SB, CA 93110

**Board Meeting,** 3rd Thursday, 6:30 pm Maravilla Craft Room,

5486 Calle Real, SB 93111 **Workshops** as Scheduled

Goleta Valley Community Center 5679 Hollister, Goleta, CA 93117

Coastal Quilters Guild, Inc.
PO Box 6341, SB, CA 93160
www.coastal quilters.org
cqginfo@gmail.com



All Over Favorite **Diana Hamilton** *Mermaid Under the Moon Making Music* 

at right, from top to bottom:

Sexiest Mermaid Marty Frolli The Mandolin Player

Best Use of M's
Nancy King
M is for Myrna

Most Humorous Nancy Miller Catfish Mermaid Meditates







Best Use of Theme
Patti Latourell
Moonlight Mermaid Hunting
Mussels and Mollusks

## Members Make Mermaid Magic for the Challenge

Most Unusual Carol Hart Mergirl





#### JUNE Birthdays Susan West 1 June Fincher 16 4 Susan Wuertz 17 Suzanne Ahn 8 Dee Johnson 20 Colby Kline LeAnn Speshvock 21 Kristin Otte 12 Francine Smith 22 13 **Judy McCartney** 14 Sandy Fenske 23 Susanne Kyre Kelly Hildner 25 14 Marcia Moore 16 Pamela Holst 26 Lou Ann Schlichter 28 Suzanne Zanesco 16 Barbara Aspen

Please update your membership information when you change your address, phone, or e-mail, etc. by contacting the Guild at <a href="mailto:cqginfo@gmail.com">cqginfo@gmail.com</a>

#### Prize Winners

#### Block of the Month

Penny Valentine won 26 Churn Dash blocks at the May CQG meeting.

This month the blocks were dressed up in blue skies and yellow sunshine. Congratulations, Penny!

Marty Frolli & Rochelle Schneider CQG Block of the Month Co-chairs





Dear Members,

## Help!

Please consider volunteering for the Community Quilts Chair for 2017-2018. This position is the point person for receiving quilt requests from nonprofits and coordinating the guild's effort in getting the quilts made and back to the requesting agency. There is a group of worker bees on the Community Quilts Committee that assist you by preparing kits for members or helping at the Community Quilts table during the general meetings.

If you are interested in this position please let me know ASAP.

#### Sue Orfila, Parliamentarian

## You know you're a Ouilter If . . . .

There's lots more fabric in the house than food, "Fat Quarters" are not the heaviest part of your body, the ironing board is always set up but you never iron clothes, your job is an interruption of your quilting time, you know Alexander Henry is not a Broadway hit, you can un-sew in your sleep, you pet fabric, someone's asked you "did you know there's a pin in your collar?," you can measure a scant 1/4 by eye, if you clean up your sewing room your family thinks you're leaving, and you have more fun than any of your friends!

## Quilter's Resources

Art & Jenny's Sewing Machine Center Authorized Janome Dealer--Service of most brands, Sewing supplies only, no fabric for sale.
2124 E. Thompson Blvd. Ventura, CA 93001
805-643-8536

#### The Creation Station

#### Fabric and Quilt Shop

Large selection of cotton solids/prints/and flannels. Authorized Janome dealer. 252 East Hwy. 246, Unit A, Buellton, CA 93427 www.thecreationstation.com 805-693-0174

#### Ranell Hansen

#### **Around the Block Quilting Studio**

Custom Machine Quilting, Quilting and Sewing Classes LLENAR.NESNAH@gmail.com 805-684-7042

#### Cathe Hedrick

#### Santa Barbara Quilting Retreats

P.O. Box 91429 Santa Barbara, CA 93190-1429 www.santabarbaraquiltingretreats.com 805-899-3947

#### **Grant House Sewing Machines**

New Hours: Monday-Friday 10-5:30, Saturday 10-3 336 E. Cota St. Suite B, Santa Barbara, CA www.granthousesewingmachines.com ghsewingmachine@gmail.com 805-962-0929

#### Nancy King

#### Santa Barbara Custom Quilting

Many designs to finish your quilts beautifully. Large quilts, get them done! Prompt turnaround. www.sbcustomquilting.com 805-687-2063

#### Quilt Ventura

#### **Longarm Services**

Joey Strait 805-890-8851 By appointment

#### Roxanne's A Wish & A Dream

A whimsical store filled with everything for quilting, knitting, needlework, and gifts. You'll find fabrics, books, yarns and classes, and fun! 919 Maple Ave., Carpinteria, CA 93013 roxannequilts.com 805-566-1250

#### Santa Maria Sewing Superstore, Inc

127 E Main Street Santa Maria, CA 93454 www.santamariasewing.com 805-922-1784

#### Norah McMeeking

20% off my 5-star class "Precision Machine Piecing" www.craftsy.com/ext/NorahMcMeeking\_168\_H Guild classes & Workshops: norah@bellabellaquilts.com

## **Events of Interest Around California**

## Fashion Philanthropy: The Linda & Steven Plochocki Collection

#### **Fashion Institute of Design and Merchandising**

June 6 until December 22, 10 a.m. - 5 p.m. Tuesday - Saturday, Free Admission 919 S. Grand Avenue, Los Angeles An extraordinary collection of garments and accessories.

#### Becoming America

#### **Huntington Library and Botanical Gardens**

More than 200 works of 18th- and early 19th-century America, including a group of eight wonderful quilts. The exhibit will be in place through October 2018. More information at their website: huntington.org.

#### Seven Sisters Quilt Show

#### A Multo-guild Regional Ouilt Show

June 24-25, 9 a.m. - 5 Saturday, -4 Sunday, Alex Madonna Expo Center, Madonna Inn, San Luis Obispo, Admission \$10 Quilts, vendors, awards, wearable art, food vendors.

#### A Celebration of Quilting


#### **Quilters By the Sea Quilt Show**

July 22, Expo Arts Center, 4321 Atlantic Avenue, Long Beach Over 150 quilts, boutique, raffle basket,

Over 150 quilts, boutique, raffle basket, quilt sale, \$10 Admission

#### Roman Square 12" Finished Block

July 2017 Coastal Quilters Guild Block of the Month





#### **Cutting:**

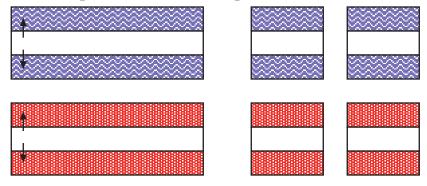
White solid or white on white or white with tiny patriotic motif. Cut two (2-1/2" x 15") strips.

Blue print. Use Patriotic or star prints. Cut two (2-1/2" x 15") strips.

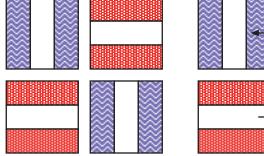
*Red print. Use Patriotic or star prints.* Cut two (2-1/2" x 15") strips.

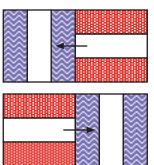
#### Piecing:

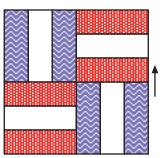
- 1. Sew strips together along the long side to make strip sets, as shown below. Press to blue. Press to red. Strip sets should measure 6-1/2" wide.
- 2. From each strip set cut two 6-1/2" squares.



3. Arrange the squares to form the Roman Square block. Sew squares together to make the block. Note pressing arrows. Block should measure 12-1/2".









Coastal Quilters Guild, Inc. P.O. Box 6341 Santa Barbara, CA 93160

#### CHANGE SERVICE REQUESTED

#### Wear Name Tag Bring

- \* Show and Tell
- \* Block of the Month
- \* Completed Fidget Quilts;
- \* Money and address labels for door prizes

There will be a Treasure table and Library



Board meeting (3rd Thursday)

July 13th

Next month's meeting:

June 8th Doors open at 6:30 pm Meeting: at 7:00 pm

This month's meeting:

second Thursday of each month at: St. Andrew's Presbyterian Church 4575 Auhay, Santa Barbara, CA

Guild Meetings are held on the

такіпд һегіtаде.

Coastal Quilters Guild of Santa Barbara and Goleta is a non-profit, educational and charitable organization. The purpose of the guild is to educate its members about the history and preservation of the art form of quilting and its related topics; to learn new techniques and improve skills; and to inform the community at large about our quilt

Coastal Quilters Guild, Inc. http://www.coastalquilters.org