














## Now, back to the rosettes, the inner first











Rightsides together (The stitched down corners are in back.) bring both tacky corners from one folded edge together (close it like a book) so that you can mark the middle of this fold with a pinc of the price of the stitches and the stitches are stitched to the stitches are st with a pin (at the spine of the of the book). Open up the developing rosette and repeat procedure until all 4 of the rosette's edge's have been pin marked midway from the tacky corners.


















Page 8